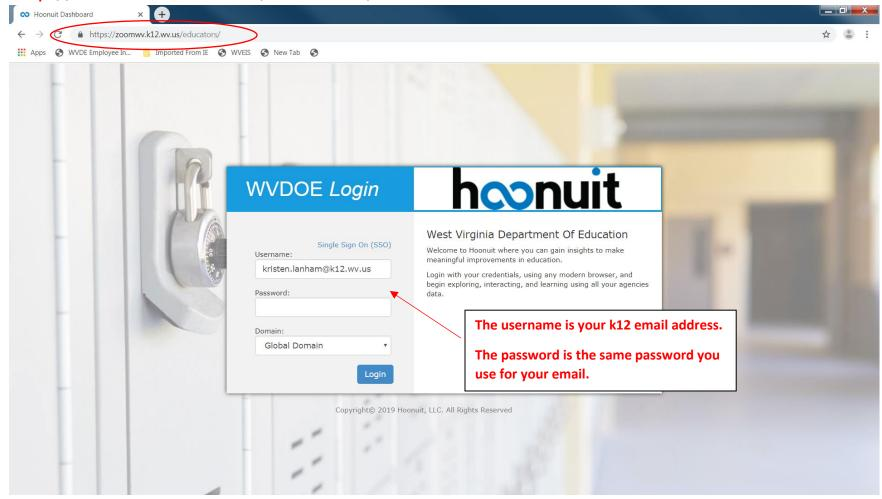
ZOOM:



1. Log onto the following site:

http://zoomwv.k12.wv.us/educators/



NOTE: You must be in the Google Chrome or the Firefox web browser to access this report.

Google Chrome



Firefox



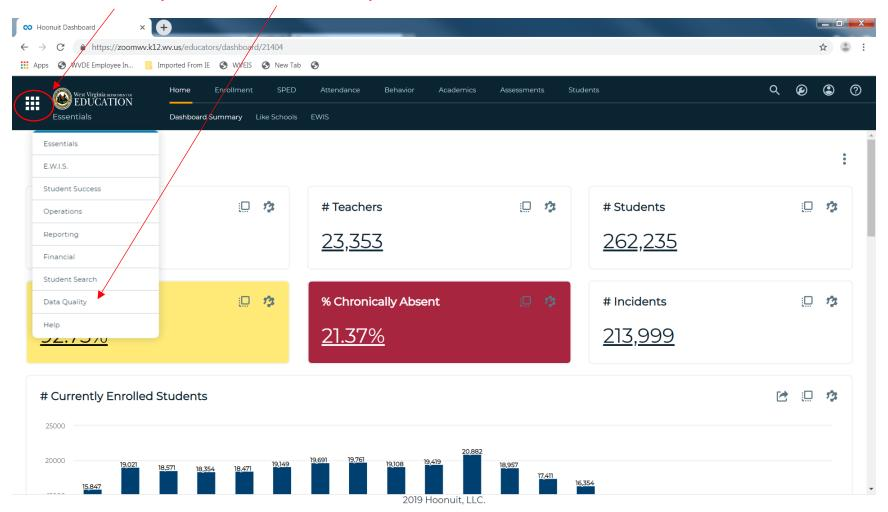
Access to this report is only available to individuals that have the approved and appropriate rights.

ZoomWV-e rights are administered through WVEIS and are linked directly to the individual's authority level within WVEIS.

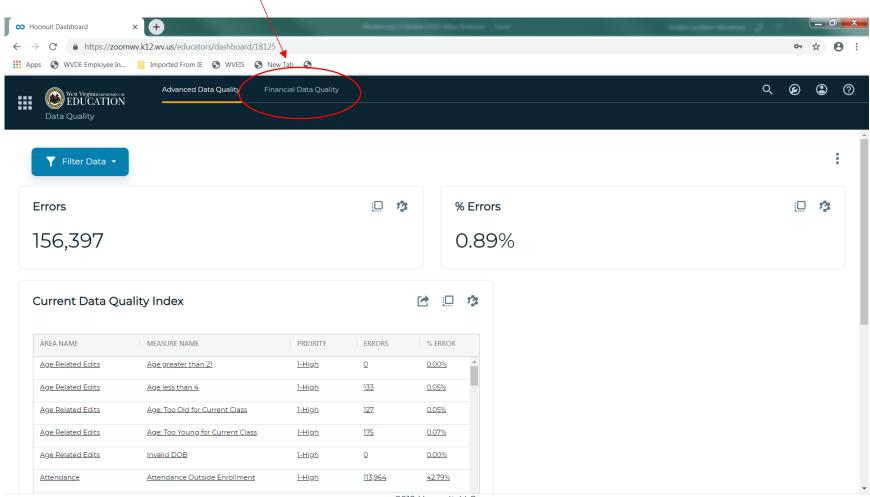
To view the following reports, an individual must obtain appropriate credentials/accounts through WVEIS and WEBTOP.

Contact zoomwv@help.k12.wv.us or the WVDE Data Governance unit at 304.558.7881 for questions related to logging into your account.

2. Locate the "Waffle" symbol and then select Data Quality.



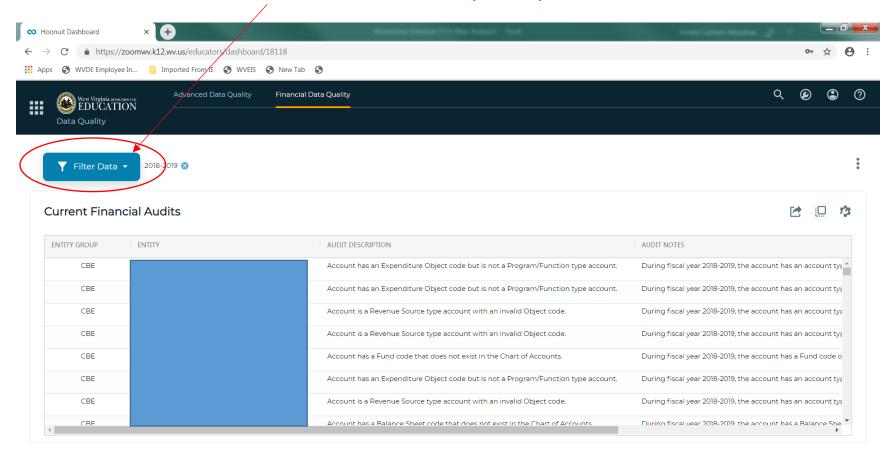
3a. Select the link for the Financial Data Quality.



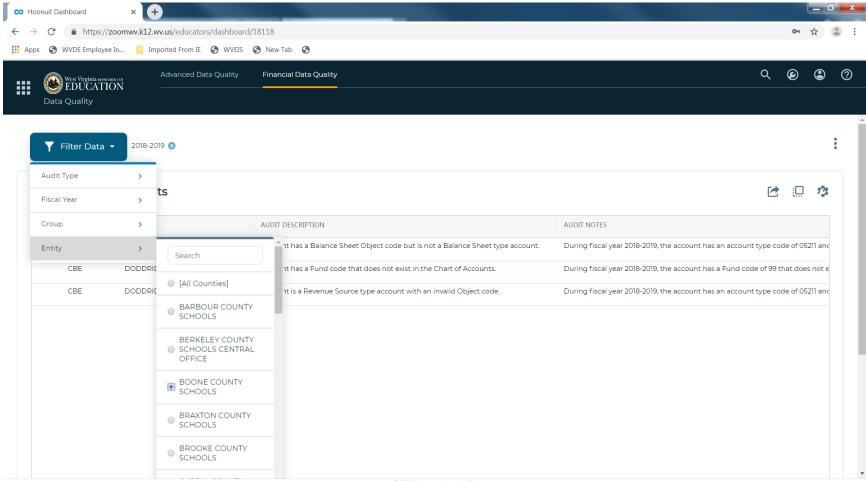
2019 Hoonuit, LLC.

3b. If you are accesing the report from a laptop computer, the ribbon at the top of the screen is hidden. Click on the "Hamburger" symbol and select Financial Data Quality. _ 🗆 X Moonuit Dashboard https://zoomwv.k12.wv.us/educators/dashboard/18125 West Virginia (1977) West Virginia (1977) West Virginia (1977) **##** Advanced Data Quality Data Quality Q **② ②** ?
 Y
 Filter Data
 Advanced Data Quality 13 **Errors** % Errors Financial Data Quality 114,911 0.66% Current Data Quality Index MEASURE NAME PRIORITY FRRORS 2019 Hoonuit, LLC. 0 🗹 ΧI w

4a. You will see a selection screen. Filter the data for the information for your county.

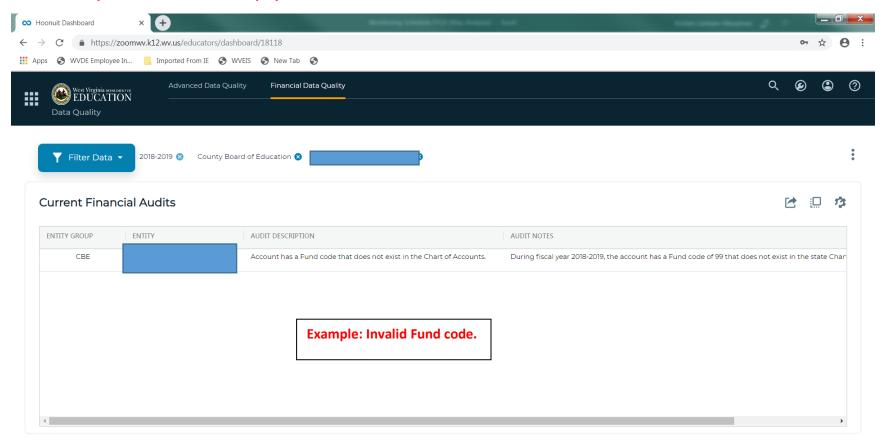


4b. Once you filter based on your particular criteria, simply click anywhere outside the filter option.

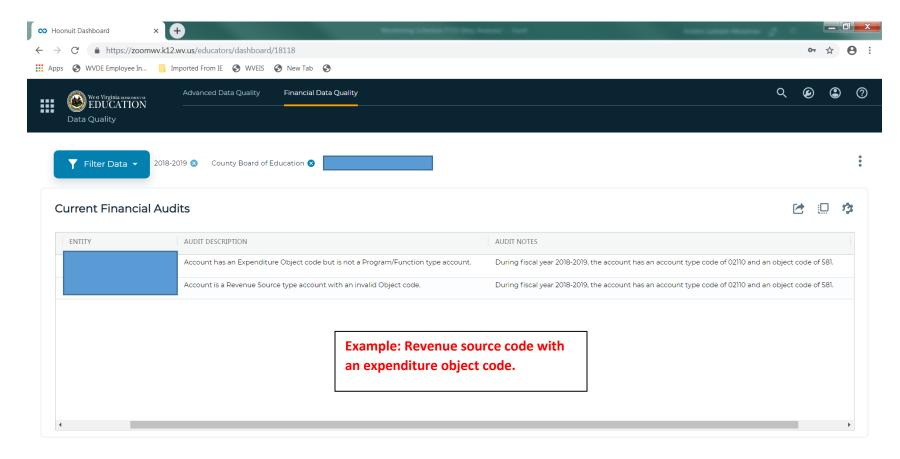


2019 Hoonuit, LLC.

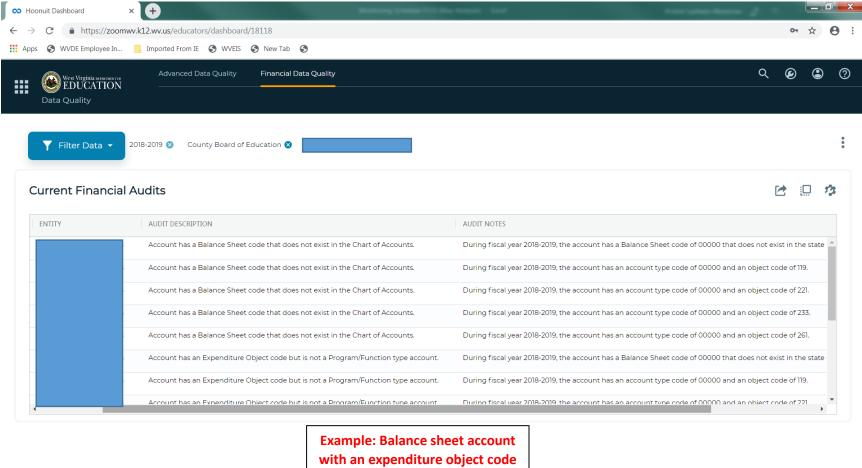
5. Your county financial edits will be displayed.



More examples:



More examples:



with an expenditure object code or Balance sheet account does not exist.

This is what you want to see!

